



TSX: CGG | SEHK: 2099

FY 2017 Results April 2018

Forward Looking Statements

This presentation contains "forward looking statements" within the meaning of the United States private securities litigation reform act of 1995 and "forward looking information" within the meaning of applicable Canadian securities legislation. Such forward-looking statements and information here include but are not limited to statements regarding China Gold International Resources anticipated future performance, including precious metals and base metals production, reserves and resources, timing and expenditures to expand mine and plant capacities and develop new mines, metal grades and recoveries, cash costs and capital expenditures. Forward looking statements or information involve known and unknown risks, uncertainties and other factors that may cause the actual results, level of activity, performance or achievements of China Gold International Resources and its operations to be materially different from those expressed or implied by such statements. Such factors include, among others: fluctuations in metal prices and currency markets; changes in legislation, policies, taxation, regulations; political or economic developments; management, operating or technical risks, hazards or difficulties in exploration, development and mining activities; inadequate insurance, or inability to obtain insurance; availability of and costs associated with mining inputs and labor; the speculative nature of mineral exploration and development, diminishing quantities or grades of mineral reserves as properties are mined; the ability to successfully integrate acquisitions; risks in obtaining necessary licenses and permits. Although the Company has attempted to identify important factors that could cause actual results to differ materially from those contained in forward looking statements or information, there may be other factors that cause results to be materially different from those anticipated, described, estimated, assessed or intended. There can be no assurance that any forward looking statements or information will prove to be accurate as actual results and future events could differ materially from those anticipated in such statements or information. Accordingly, readers should not place un due reliance on forward looking statements or information. the company does not intend to, and does not assume any obligation to up date such forward looking statements or information, other than as required by applicable law. We Seek Safe Harbor.



Why Invest in China Gold International



Strong support from controlling shareholder: China National Gold Group Co.,Ltd.

RAPID GROWTH, CONSISTENT PROFITABILITY

10th year of increasing production, 10 years of consistent operational profitability

EFFECTIVE COST MANAGEMENT
Continue to reduce overall cash costs

INVESTMENT GRADE CREDIT RATING
August 2017: S&P reaffirmed the company's BBB- long-term corporate credit rating

ABILITY TO RAISE SIZABLE FINANCING AT LOW COST
July 2017: Second time successfully issued US\$500 MM Bond
December 2016: US\$495 MM Credit Facility

UNIQUE CAPITAL MARKET STRUCTURE

Dual listed in TSX and SEHK, eligible trading under the Shenzhen-Hong Kong Stock

Connect

HIGH STANDARD OF CSR AND HSE



Capital Structure

LISTINGS

TSX: CGG HK Stock Exchange: 2099

ISSUED & OUTSTANDING SHARES

396.41 MM

MARKET CAP¹ CDN\$1,118 MM

CASH²

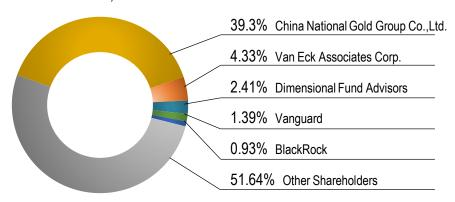
US\$147.3 MM

52 WEEK STOCK PRICE RANGE¹

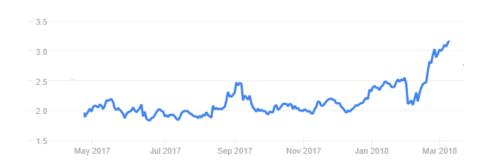
CDN\$1.82-\$3.19

MAJOR SHAREHOLDERS¹

China National Gold Group Co.,Ltd., the largest gold producer in China, owns 39.30% of China Gold International



STOCK PERFORMANCE
TSX: CGG (APR 25/17-MAR 9/18)





Company Operating Highlights

2017 Production Overview

Gold

- Company's consolidated gold production of 234,667 ounces exceeded previously announced annual production guidance by **7**%
- Gold production of 47,710 ounces from the Jiama Copper-Gold Polymetallic Mine increase 82% compared to 2016
- Gold production slightly increased from 2016 to 186,957 ounces from the CSH mine

Copper

• Copper production of 79 million pounds, an increase of 96% from 2016



Company Operating Highlights (cont'd)

2017 Financial Highlights

- Revenue increased to US\$ 412 million (increased by 22%)
- Mine operating earnings increased to US\$ 117 million (increased by 108%)
- Net profit after income taxes increased to US\$64.3 million (increased by 623%)

	Year Ended December 31, 2017	Year Ended December 31, 2016
Revenues (MM USD)	\$412	\$339
Mine operating earning (MM US\$)	\$117	\$56.2
Net Profit (MM US\$)	\$64.3	\$(12.3)
Net Operating Cash Flow (MM US\$)	\$99	\$77
Earning per share (US\$)	15.93 cents	(3.36) cents
Cash Costs – CSH (US\$/oz)	\$670	\$764
Cash Costs – Jiama (copper equivalent) (US\$/lb)	0.94	1.08
Gold produced by CSH (oz)	186,957	185,052
Copper produced by Jiama (Mlbs)	79.02	40.39
Free Cash Flow (MM US\$)	\$(157)	\$(117)
Free cash flow for the firm (MM US\$)	\$(138)	\$(103)
Free cash flow to equity (MM US\$)	\$(79)	\$109

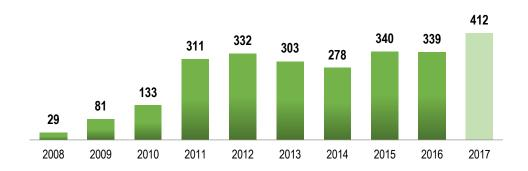


Company Operating Highlights (cont'd)

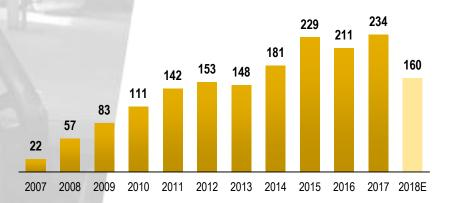
Excellent Operational Track Record

Maintain profitability and increase production

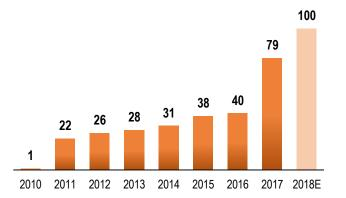
CGG REVENUES FROM 2008-2017 (US\$MM)



COMBINED GOLD PRODUCTION CSH & JIAMA (koz)



COPPER PRODUCTION FROM JIAMA (MM lbs)



Company Assets and Prospect

Jiama Polymetallic Mine One of China's largest Polymetallic Mines



COMMODITIES

Copper, Gold, Silver, Zinc, Lead and Molybdenum



LOCATION

68 km NE of Lhasa, Tibet



MINE OPERATION

Open pit and underground



PROCESSING CAPACITY

increasing to 50,000tpd when phase II expansion completed



Company Assets and Prospect (cont'd)





Mineral Resources and Reserves

JIAMA RESOURCES

				Gra	ade					Contain	ed Metal		
Resources	Ore (Mt)	Cu (%)	Mo (%)	Au (g/t)	Ag (g/t)	Pb (%)	Zn (%)	Cu (kt)	Mo (kt)	Au (Moz)	Ag (Moz)	Pb (kt)	Zn (kt)
Measured	96.3	0.39	0.04	0.08	5.62	0.04	0.02	381	35	0.26	17.46	42	22
Indicated	1378.0	0.41	0.03	0.11	6.00	0.05	0.03	5654	466	4.88	270.57	732	460
Total M&I	1474.4	0.41	0.03	0.11	5.97	0.05	0.03	6035	500	5.14	288.03	774	482
Inferred	406.1	0.31	0.03	0.10	5.13	0.08	0.04	1247	123	1.32	66.93	311	175

JIAMA RESERVES

				Grade						Contain	ed Metal		
Reserves	Ore (Mt)	Cu (%)	Mo (%)	Au (g/t)	Ag (g/t)	Pb (%)	Zn (%)	Cu (kt)	Mo (kt)	Au (Moz)	Ag (Moz)	Pb (kt)	Zn (kt)
Proved	21.2	0.60	0.05	0.21	9.05	0.05	0.03	129	10	0.14	6.23	10	7
Probable	408.0	0.61	0.03	0.18	11.28	0.13	0.08	2499	131	2.41	149.67	548	317
Total	429.1	0.61	0.03	0.19	11.17	0.13	0.07	2628	141	2.56	155.90	559	324

Note: The Mineral Resources and Reserve data as of December 31, 2017, under NI 43-101



Company Assets and Prospect (cont'd)

Major Milestone at Jiama Mine

Commercial production on Series I of Jiama Expansion

- Commercial production reached at Jiama Mine's Phase II, Series I expansion effective December 31, 2017.
- Ore processing capacity at the Jiama Mine has been increased to 28,000 tpd (previously 6,000 tpd).
- Construction of the Jiama Mine's Phase II, Series II is complete; Production testing is currently underway.
- Series II expected to achieve commercial production in mid-2019 which will add an additional 22,000 tpd.

"Achieving commercial production at Series I is a major milestone for China Gold and the Jiama team. With the hard work, dedication and commitment of our local team and the strong support and leadership of management, we are now focused on Series II and continuing to ramp up the operation."

Mr. Bing Liu, CEO and Executive Director

Company Assets and Prospect (cont'd)

CSH Gold Mine

One of China's largest gold mines



COMMODITIES

Gold dore with silver by-product



LOCATION

210km NW of Baotou, Inner Mongolia



MINE OPERATION

Large-scale open pit, heap leach



PROCESSING CAPACITY

60,000 tpd

- Well-established infrastructure with excellent access to roads and sufficient supplies of power, water and local labor
- Ore processing capacity of 60,000 tpd
- Open pit re-design for optimization is underway

CSH MINE RESOURCES

Resources	Tonnage (Mt)	Grade (g/t)	Gold Content (Moz)
Measured	16.25	0.65	0.34
Indicated	128.77	0.61	2.54
Total M&I	145.01	0.62	2.88
Inferred	81.54	0.51	1.35

CSH MINE RESERVES

Reserves	Tonnage (Mt)	Grade (g/t)	Gold Content (Moz)
Proven	15.41	0.66	0.33
Probable	85.50	0.64	1.77
Total	100.90	0.65	2.10

Note: Northeast and Southwest pits combined at December 31, 2017 under NI 43-101



Company Strength and Strategy

Supported by China's Largest Gold Producer



China National Gold Group Co.,Ltd. owns 39.3% of China Gold International

CGG is the only overseas listing vehicle of CNG

About China National Gold Group Co.,Ltd. (CNG)

Largest gold mining company in China

A diversified mining company with a whole industrial chain model

A global mining player

BBB credit rating by S&P

Strong ability to resist risk

Major Shareholder in both Chinses and international listings
TSX and HK Stock Exchanges: China Gold International (CGG) / 2099

Shanghai Stock Exchange: ZhongJin Gold (600489)







China Gold International's Rating

China National Gold Group Co.,Ltd. 's Rating

BBB-

BBB

Superior Financing Capability

July 2017 - US\$500 MM Bond Issue

- Second time CGG has successfully managed a bond offering in the international capital markets.
- Financing costs were significantly lower than the industry standard.

2015 - RMB 3.98 Billion (US\$627 MM Loan Facility)

- Low cost financing
- Secured by Jiama's mining rights
- No repayment until May 2019
- Term: 14 years

US\$500 million

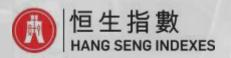
Date	July 6, 2017
Credit Rating	BBB-
Price	99.663%
Coupon	3.25% per annum
Maturity	July 6, 2020
Use of Proceeds	Repaying existing indebtedness, working capital, general corporate purposes
Joint Lead Managers	China International Capital Corporation Hong Kong Securities Limited, Citigroup Global Markets Limited, CCB International Capital Limited, Industrial Bank Co., Ltd. Hong Kong Branch, Standard Chartered Bank.

RMB 3.98 billion (\$US627 million)

Date	July 6, 2017
Rate of Interest	2.83% per annum (at time of issue) People's Bank of China Lhasa Center Branch's interest rate LESS 0.07%
Repayment	November 2019
Use of Proceeds	Jiama Mine
Managers	Bank of China, Agricultural Bank of China, China Construction Bank, China Development Bank, Bank of Tibet.



China Gold International became a constituent stock of the Hang Seng Composite SmallCap Index effective March 5, 2018, the Company's common shares have been included as eligible securities for Southbound Trading under the Shenzhen-Hong Kong Stock Connect.



Dual listed in TSX and SEHK, eligible trading under the Shenzhen-Hong Kong Stock Connect

- China Gold's inclusion as a constituent stock in the HSI demonstrates recognition of the company's market capital, stock liquidity, business performance and financial position.
- The Hang Seng Index ("HSI") is viewed as an important gauge of the Hong Kong stock market and includes the largest and most liquid stocks listed on the Main Board of the Stock Exchange of Hong Kong.
- The Shenzhen-Hong Kong Stock Connect is a crossboundary investment channel that connects the Shenzhen Stock Exchange and the Hong Kong Stock Exchange. Under the program, investors in each market are able to trade shares on the other market using their local brokers and clearing houses.

Accretive Acquisition Strategy

PROPERTY ACQUISITION CRITERIA

Selective acquisition strategy

Financed through internal funds, capital markets and low-interest loans globally

VALUATION	 Accretive to current shareholders Target traded at a deep discount to current asset value
GEOGRAPHY	Established mining jurisdictionsStable political environment
RESOURCES/ RESERVES	 Large-scale mines: 3-5M oz gold; 1MM tonnes copper Mine assets with significant exploration potential
TRANSACTION STRUCTURE	Assets from largest shareholder
METAL	Gold focusMineral resources with gold and non-ferrous combined
DEVELOPMENT STAGE	 Mines at operating stage with ramp-up plan or near production High quality mine assets under development stage

High Standard of CSR and HSE

Achieving sustainable development through corporate social responsibility

- China Gold International has contributed total of US\$124 million (783 million RMB) in the area of corporate social responsibilities since 2010
- Environmental protection
- · Support to local school
- Building rural roads
- Improvement of portable water
- · Green mine initiatives



High Standard of CSR and HSE (cont'd)

Actively involving in mining related environmental protection and charitable activities in Canada

- Supporting two (2) environmental protection reaches during mining operation from UBC
 - Treatment of Effluents from Artisanal Gold Mining and Investigation in the Bioavailability of Mercury Cyanide
 - Arsenic release from arsenicbearing minerals
- Supporting Canadian cancer research since 2011 (added 2 new research projects in 2017)
 - Hematology Research Program
 - Pancreatic Cancer Care Research Program









Company Awards

- National Enterprise Management Modernization Innovation Achievements Award by China Enterprise Confederation, Enterprise Reform Bureau of SASAC, Industrial Policy Department of Ministry of Industry and Information Technology, and SME Bureau
- 2016 Outstanding Group of "Twelfth Five-Year Plan" for National Gold Industry on Technology Work by China Gold Association
 2016 China's Top 10 Producing Mines by China Gold Association

Outstanding Enterprise in CSR (Corporate Social Responsibility) - by the Government of Inner Mongolia Autonomous Region

Model Family for Employees - by All-China Federation of Trade Union

1 first grade reward, 1 second grade awards and 2 third grade awards for Technology Innovation Achievements - by China Gold Association

- 2015 CSR (Corporate Social Responsibility) Model Enterprise by the Corporate Social Responsibility Research Center of Chinese Academy of Social Sciences
 - 3 second grade awards and 1 third grade awards for Technology Innovation Achievements by China Gold Association
- 1 Grand Award, 5 first grade awards, and 3 second grade awards for Technology Innovation Achievements by China Gold Association

 1 first grade award for Technology Achievements by China Gold Association
- 2013 China's Top 10 Major Mineral Exploration Achievements by Geological Society of China
- National Level Green Mine by the Ministry of Land and Resources

 Outstanding Award of National Science and Technology Development by the Ministry of Science and Technology

 Project of National "Twelfth Five-Year" Plan for Science & Technology Support by the Ministry of Science and Technology

 Project of National "Twelfth Five-Year" Plan for Non Ferrous Industry by the Ministry of Industry and Information Technology
- First batch of advanced mines in China's development and integration of mineral resources by the Ministry of Land and Resources

 The Pioneer Worker Banner by China Federation of Trade Unions



Experienced Board and Management Team Top management of China Gold International



Xin Sona Chairman and **Executive Director**

30+ years experience



Bing Liu CEO and **Executive Director**

30+ years experience



Lianzhong Sun Non-Executive Director

30+ years experience



Liangyou Jiang Senior Executive Vice President and **Executive Director**

30+ years experience



Ian He Ying Bin Independent Non-**Executive Director**

30+ years experience



Yunfei Chen Independent Non-**Executive Director**

25+ years experience



John King Burns Independent Non-**Executive Director**

35+ years experience



Greg Hall Independent Non-**Executive Director**

35+ years experience



Xiangdong Jiang Non-Executive Director

30+ years experience



Jerry Xie Executive VP and Corporate Secretary

30+ years experience



Songlin Zhang Vice President and Chief Engineer

30+ years experience



Lisheng Zhang Vice President

30+ years experience



Derrick Zhang Chief Financial Officer

25+ years experience



Shiliang Guan Vice President

25+ years experience

2018 Outlook



 Copper production in 2018 is expected to be approximately 100 million pounds

"Projections for the price of copper in 2018 are being revised upward to \$8,000 per tonne from \$7,050 per tonne, with a growing gap expected between supply and demand, according to investment bank Goldman Sachs¹"

 Projected gold production of 160,000 ounces in 2018

"...2018 is going to be a good year for gold, and it should shine bright in the New Year.2" - Phil Flynn, Senior analyst with Price Futures Group.

Continuing work on potential acquisition targets



Contact Information

China Gold International Resources Corp. Ltd.

TSX: CGG | SEHK: 2099

Alan Qin, IR Contact

info@chinagoldintl.com | chinagoldintl.com