



TSX: CGG | HKSE: 2099 2017 Q2 Results August 11, 2017

FORWARD LOOKING STATEMENTS



This presentation contains "forward looking statements" within the meaning of the United States private securities litigation reform act of 1995 and "forward looking information" within the meaning of applicable Canadian securities legislation. Such forward-looking statements and information here include but are not limited to statements regarding China Gold International Resources anticipated future performance, including precious metals and base metals production, reserves and resources, timing and expenditures to expand mine and plant capacities and develop new mines, metal grades and recoveries, cash costs and capital expenditures. Forward looking statements or information involve known and unknown risks, uncertainties and other factors that may cause the actual results, level of activity, performance or achievements of China Gold International Resources and its operations to be materially different from those expressed or implied by such statements. Such factors include, among others: fluctuations in metal prices and currency markets; changes in legislation, policies, taxation, regulations; political or economic developments; management, operating or technical risks, hazards or difficulties in exploration, development and mining activities; inadequate insurance, or inability to obtain insurance; availability of and costs associated with mining inputs and labor; the speculative nature of mineral exploration and development, diminishing quantities or grades of mineral reserves as properties are mined; the ability to successfully integrate acquisitions; risks in obtaining necessary licenses and permits. Although the Company has attempted to identify important factors that could cause actual results to differ materially from those contained in forward looking statements or information, there may be other factors that cause results to be materially different from those anticipated, described, estimated, assessed or intended. There can be no assurance that any forward looking statements or information will prove to be accurate as actual results and future events could differ materially from those anticipated in such statements or information. Accordingly, readers should not place un due reliance on forward looking statements or information. the company does not intend to, and does not assume any obligation to up date such forward looking statements or information, other than as required by applicable law. We Seek Safe Harbor.

CHINA GOLD INTERNATIONAL OVERVIEW





Unique Corporate Model

Strong support from the controlling shareholder –China National Gold Group

Investment Grade Credit Rating

August 2016 – S&P reaffirmed the Company's BBB- long-term corporate credit rating

Ability to Raise Sizable Financing at Low Cost

July 2017 – Second time successfully issued \$USD 500 MM Bond December 2016 – \$USD 495 MM Credit Facility

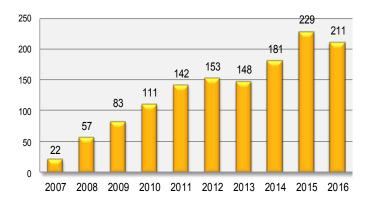
Rapid Growth 9th year of increasing production

Consistent Profitability 9 years of consistent operational profitability

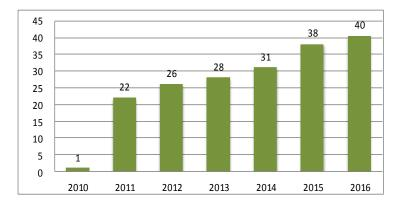
Effective Cost Management Keep reducing overall operating costs



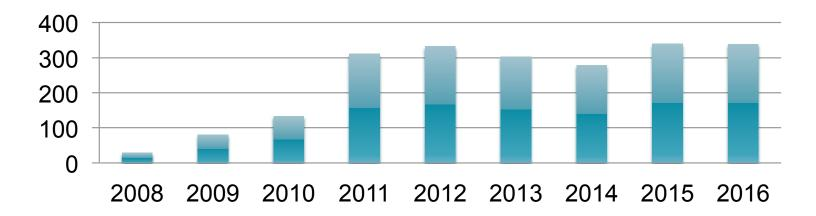
Combined Gold Production CSH & Jiama ('000 oz)



Copper Production from Jiama (M lbs)



CGG Revenues from 2008-2016 (MM USD)



CAPITAL STRUCTURE

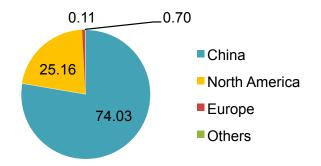


Listings	TSX: CGG HK Stock Exchange: 2099
Issued& Outstanding Shares	396.41million
Market Cap	CAD 749.77M
Cash(Q2)	US\$80.5 million
Short-Term Debt(Q2)	US\$644.63million
Long-Term Debt(Q2)	US\$617.03million
52 Week Stock Price Range	CAD \$1.82-\$3.67

Major China Go	ld Shareholders
China National Gold GROUP CORP	39.3%
Van Eck Associates Corporation	3.85%
Dimensional Fund Advisors	1.86%
Vanguard	1.15%
Blackrock	0.93%

China National Gold Group-the largest gold producer in China owns 39.33% of China Gold International

Shareholder Geographic Distribution



• As of August 11, 2017

Q2 2017 HIGHLIGHTS



Three months ended June 30, 2017

- Revenue increased by 40% to US\$97.9 million.
- Mine operating earnings increased by 114% to US\$25 million.
- Net profit after income taxes increased to US\$20.6 million from a net loss of US\$7.4 million for the same period in 2016.
- The cash production cost of gold decreased by approximately 5% from US\$695 per ounce to US\$659 due to lower waste removing removal costs.

Six months ended June 30, 2017

- Revenue increased by 33% to US\$180 million.
- Mine operating earnings increased by 128% to US\$44.1 million.
- Net profit after income taxes increased to US\$27.0 million from a net loss of US\$10.9 million.
- Copper production from the Jiama Mine increased by 59% to 31.97 million pounds.
- Cash production cost and total production cost of copper per pound decreased, mainly because of the higher ore grade mined during the period.

ltem	Q2 ended June 30, 2017	Q2 ended June 30, 2016	Year ended December 31, 2016
Revenues (MM USD)	\$97.9	\$69.9	\$339
Net Profit (MM USD)	\$20.6	\$(7.4)	\$(12)
Net Operating Cash Flow (MM USD)	\$6.9	\$23.3	\$79
Earning per share (US cents)	5.09	(1.95)	(3.36)
Cash Costs – CSH (USD/oz)	\$659	\$695	\$764
Cash Costs – Jiama (copper equivalent) (USD/lb)	0.73	0.94	1.09
Gold Produced by CSH (oz)	45,798	48,867	185,052
Copper produced by Jiama (Mlbs)	15.25	11.05	40.39

JIAMA POLYMETALLIC MINE – ONE OF CHINA'S LARGEST CU-AU POLYMETALLIC MINES



- Located 68 kilometers northeast of Lhasa, Tibet
- Open-pit and underground mining operation
- Commercial production began in September 2010
- Phase I operation successfully completed
 - 6,000 tpd processing capacity
- Phase II expansion is under progress
 - Increase processing capacity to 50,000 tpd when expansion is completed

Jiama Resources													
			Grade						Contained Metal				
Category	Ore (mt)	Cu (%)	Mo (%)	Au (g/t)	Ag (g/t)	Pb (%)	Zn (%)	Cu (kt)	Mo (kt)	Au (M oz)	Ag (M oz)	Pb (kt)	Zn (kt)
Measured	96.6	0.40	0.04	0.09	5.71	0.04	0.02	384	35	0.27	17.73	43	23
Indicated	1382.7	0.41	0.03	0.11	6.08	0.05	0.03	5695	467	4.95	270.47	750	470
Total M&I	1479.4	0.41	0.03	0.11	6.06	0.05	0.03	6079	502	5.22	288.20	793	493
Inferred	406.1	0.31	0.03	0.10	5.13	0.08	0.04	1247	123	1.32	66.93	311	175

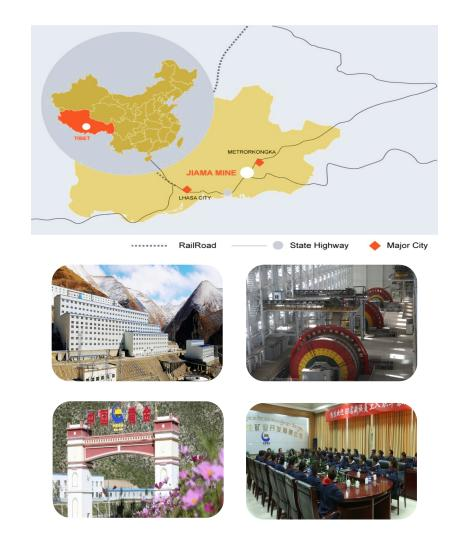
		_		J	iama	a Re	serv	ves					
			Grade Contained Metal										
Category	Ore (Mt)	Cu (%)	Mo (%)	Au (g/t)	Ag (g/t)	Pb (%)	Zn (%)	Cu (kt)	Mo (kt)	Au (Moz)	Ag (Moz)	Pb (kt)	Zn (kt)
Proved	21.4	0.61	0.05	0.21	9.35	0.05	0.03	131	10	0.148	6.43	11	7
Probable	412.8	0.61	0.03	0.18	11.42	0.13	0.08	2520	132	2.451	151.58	549	318
Total	434.2	0.61	0.03	0.19	11.32	0.13	0.07	2651	142	2.599	158.01	561	325

Note: The Mineral Resources and Reserve as of December 31, 2016

ORGANIC GROWTH - JIAMA POLYMETALLIC MINE

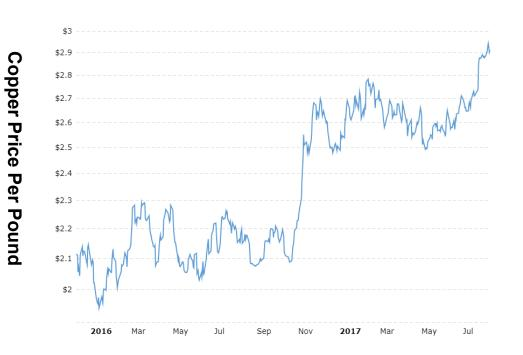


- Expansion target: increase processing capacity from 6,000 tpd to 50,000 tpd
- Commissioning of Series I of Jiama Phase II Expansion commenced December 1, 2016
- Processing facilities completed, underground engineering is ongoing



COOPER PRICE REBOUNDS EARLIER THAN ANTICIPATED





2016-2017 Copper Performance

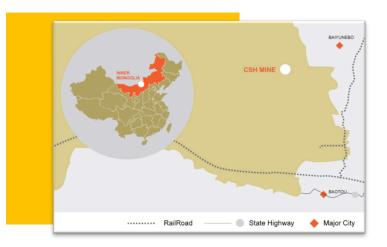
Rebound drivers

- In August 2017 Copper price surges to 3-year high as a demand from China is recovering
- U.S. infrastructure plans will boost demand and the price of copper
- A reduction in copper stocks in LME warehouses indicates a tighter market
- Other potential issues on the supply side

CSH GOLD MINE – ONE OF CHINA'S LARGEST GOLD MINES



- Located in Inner Mongolia of China,
 ~ 210km northwest of the city of Baotou
- Principal product: Gold dore bars with silver as a by-product
- Well-established basic infrastructure:
 - excellent access to roads
 - sufficient power
 - sufficient water and local labor force
- Large-scale open pit, heap leach



CSH Mine Resources

Resources	Tonnage (m t)	Grade (g/t)	Gold Content (Moz)
Measured	26.72	0.67	0.58
Indicated	136.59	0.61	2.68
Total M&I	163.31	0.62	3.26
Inferred	82.26	0.51	1.36
	CSH Mine	Reserv	es
Reserves	Tonnage (m t)	Grade (g/t)	Gold Content (Moz)
Proven	25.87	0.68	0.57
Probable	93.32	0.64	1.91
Total	119.20	0.65	2.47

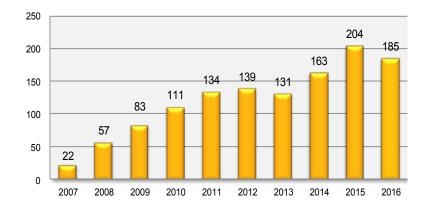
Note: Northeast and Southwest pits combined at December 31, 2016 under NI 43-101

ORGANIC GROWTH - CSH GOLD MINE



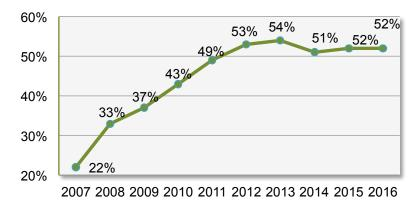


CSH gold production ('000 ounces)



- H2, 2014 Expansion finished, commercial production begins. Processing capacity increased from 30,000 tpd to 60,000 tpd
- 2017 gold production is expected to be 193,000 oz





ACCRETIVE ACQUISITION STRATEGY



Transaction Structure Valuation Significant stake in Accretive to current projects and shareholders **Property Acquisition Criteria** resources/reserves Target traded at a deep discount to current asset value Metal Geography Selective acquisition strategy Gold focus Established mining **Financed through:** jurisdictions Mineral resources internal funds, capital markets with gold and non- Stable political and low-interest loans in China ferrous combined environment **Development Stage Resources / Reserves** • Mines at operating • Large-scale mines stage with ramp-up • 3-5m oz gold plan or near 1m tonnes production copper • High quality mine Mine assets with assets under significant exploration development stage potentials


OUR STRENGTH: SUPPORTED BY CHINA'S LARGEST GOLD PRODUCER



About China National Gold (CNG)


- Largest gold producer in China
- A diversified mining company with a whole industrial chain model
- A global mining player
- BBB credit rating by S&P-Strong ability to resist risk
- Major shareholder in both international and domestic listings
 - TSX and HK Stock Exchanges: China Gold International (CGG) / 2099
 - Shanghai Stock Exchange:
 ZhongJin Gold (600489)

CGG is the only overseas listing vehicle of CNG.



OUR STRENGTH: INVESTMENT GRADE RATING







OUR STRENGTH: SUPERIOR FINANCING CAPABILITY

2017 July 2017 - US\$ 500 MM Bond Issue

- Second time CGG has successfully managed a bond offering in the international capital markets.
- Financing costs were significantly lower than the industry standard.

Amount	\$US 500 Million
Date	July 6, 2017
Credit Rating	BBB-
Price	99.663%
Coupon	3.25% per annum
Maturity	July 6, 2020
Use of Proceeds	repaying existing indebtedness, working capital, general corporate purposes
Joint Lead Managers	China International Capital Corporation Hong Kong Securities Limited, Citigroup Global Markets Limited, CCB International Capital Limited, Industrial Bank Co., Ltd. Hong Kong Branch, Standard Chartered Bank.

201	15

RMB 3.98 Billion (US\$ 627 MM Loan Facility)

- Low Cost Financing
- Secured by Jiama's mining rights
- No repayment till May 2019
- Term: 14 years

Amount	RMB 3.98 Billion (\$US 627 Million)
Date	November 3, 2015
Rate of Interest	2.83% per annum (at time of issue) People's Bank of China Lhasa Center Branch's interest rate LESS 0.07%
Repayment	November 2029
Use of Proceeds	Jiama Mine
Managers	Bank of China, Agricultural Bank of China, China Construction Bank, China Development Bank, Bank of Tibet.

OUR STRENGTH: EXPERIENCED BOARD AND MANAGEMENT TEAM





HIGH STANDARD OF CSR AND HSE











ACHIEVING SUSTAINABLE DEVELOPMENT THROUGH CORPORATE SOCIAL RESPONSIBILITY

- > Environmental protection
- Support to local school
- Building rural roads
- Improvement of portable water
- Green mine initiatives
- In Canada keep supporting Canadian Cancer Society since 2011

COMPANY AWARDS



2	0	1	6
	<u> </u>		<u> </u>

Association
2016 China's Top 10 Producing Mines by China Gold Association
Outstanding Enterprise in CSR (Corporate Social Responsibility) by the Government of Inner Mongolia Autonomous Region
Model Family for Employees by All-China Federation of Trade Union
1 first grade reward, 1 second grade awards and 2 third grade awards for Technology Innovation Achievements
by China Gold Association

Outstanding Group of "Twelfth Five-Year Plan" for National Gold Industry on Technology Work by China Gold

2015

2014

2013

CSR (Corporate Social Responsibility) Model Enterprise by the Corporate Social Responsibility Research Center of Chinese Academy of Social Sciences

3 second grade awards and 1 third grade awards for Technology Innovation Achievements by China Gold Association

1 Grand Award, 5 first grade awards, and 3 second grade awards for Technology Innovation Achievements by China Gold Association

1 first grade award for Technology Achievements by China Gold Association

China's Top 10 Major Mineral Exploration Achievements by Geological Society of China

National Level Green Mine by the Ministry of Land and Resources

Outstanding Award of National Science and Technology Development *by the Ministry of Science and Technology*

2012

Project of National "Twelfth Five-Year" Plan for Science & Technology Support *by the Ministry of Science and Technology*


Project of National "Twelfth Five-Year" Plan for Non Ferrous Industry by the Ministry of Industry and Information Technology

2011

First batch of advanced mines in China's development and integration of mineral resources by the Ministry of Land and Resources

The Pioneer Worker Banner by China Federation of Trade Unions

- Series I of Jiama Phase II Expansion will turn into commercial production
- Copper production in 2017 is expected to be doubled to approximately 79 million pounds
- By the end of 2017, processing capacity of Jiama expansion will reach 80% of its designed capacity
- Projected gold production of 218,700 ounces in 2017
- Continuingly working on potential acquisition targets











Thank you!

