

China Gold International Resources Corp. Ltd.

中国黄金国际资源有限公司

China Gold International Sustainable Profitability and Growth

TSX: CGG | HKSE: 2099 February 5, 2014

www.chinagoldintl.com

FORWARD LOOKING STATEMENTS



This presentation contains "forward looking statement's" within the meaning of the United States private securities litigation reform act of 1995 and "forward looking information" within the meaning of applicable Canadian securities legislation. Such forward-looking statements and information here include but are not limited to statements regarding China Gold International Resources anticipated future performance, including precious metals and base metals production, reserves and resources, timing and expenditures to expand mine and plant capacities and develop new mines, metal grades and recoveries, cash costs and capital expenditures. Forward looking statements or information involve known and unknown risks, uncertainties and other factors that may cause the actual results, level of activity, performance or achievements of China Gold International Resources and its operations to be materially different from those expressed or implied by such statements. Such factors include, among others: fluctuations in metal prices and currency markets; changes in legislation, policies, taxation, regulations; political or economic developments; management, operating or technical risks, hazards or difficulties in exploration, development and mining activities; inadequate insurance, or inability to obtain insurance; availability of and costs associated with mining inputs and labor; the speculative nature of mineral exploration and development, diminishing quantities or grades of mineral reserves as properties are mined; the ability to successfully integrate acquisitions; risks in obtaining necessary licenses and permits. Although the Company has attempted to identify important factors that could cause actual results to differ materially from those contained in forward looking statements or information, there may be other factors that cause results to be materially different from those anticipated, described, estimated, assessed or intended. There can be no assurance that any forward looking statements or information will prove to be accurate as actual results and future events could differ materially from those anticipated in such statements or information. Accordingly, readers should not place un due reliance on forward looking statements or information. the company does not intend to, and does not assume any obligation to up date such forward looking statements or information, other than as required by applicable law. We Seek Safe Harbor.

Agenda





- Company Overview
- Financial Highlights
- CSH Gold Mine Overview and Expansion Update
- Jiama Polymetallic Mine Overview and Expansion Update
- Growth Plan (Organic Growth and M&A)
- Social Responsibility
- Industry Trends

ABOUT CHINA GOLD INTERNATIONAL



China Gold International Resources Corp. Ltd. 中国黄金国际资源有限公司



Consistent Profitability:

6th year of growing revenues and profit

Rapid Growth:

7th year of growing production

Effective Cost Management:

29% reduction in cash cost per oz. gold in 2013

Unique Corporate Model:

International company supported by largest Chinese gold producer

ABOUT CHINA GOLD INTERNATIONAL

China Gold International Resources Corp. Ltd. 中国黄金国际资源有限公司



- Dual listed, profitable and growing gold and copper producer
- Operating two producing mines in China:
 - CSH Gold Mine Inner Mongolia Region
 - Jiama Copper-Polymetallic Mine (Cu-Mo-Au-Ag-Pb-Zn) - Tibet Region
- The ONLY overseas listing vehicle of China National Gold (CNG) which is the largest gold producer in China
- 2 part Growth Strategy:
 - expanding Jima Mine, completed expansion of CSH Mine ramp-up in progress
 - strategic acquisitions



ABOUT CHINA NATIONAL GOLD GROUP (CNG)



China Gold International Resources Corp. Ltd. 中国黄金国际资源有限公司

China National Gold Group (CNG) owns 39% of CGG

Largest gold producer in China

- Produced 1.1million ounce gold in 2012
- USD 16.5Bn revenues in 2012
- USD 800 Million profit in 2012
- #4 largest copper producer in China
- The only central SOE in Chinese Gold Industry

• Expertise:

- Exploration / mining / processing
- Research with patents
- Jewelry design and sales
- Engineering, procurement and construction (EPC)

Listed in

- Shanghai Stock Exchange: ZhongJin Gold (600489)
- TSX and HK Stock Exchanges: China Gold International(CGG) / 2099

Employment: 46,000 people

Resources:

- Gold: #1 in China (56 Million oz.)
- Copper: #5 in China (24 Bn.lbs)
- Molybdenum: #3 in China
- 49 producing mines, 5 smelters, design and research institutions



OUR UNIQUE CORPORATE MODEL

In China

- Viewed as a local Chinese miner
- Full support of China National Gold Group – our 39% shareholder
- Local and state government support
- Access to the preferential rights for acquisition targets
- Local management, technical and operating expertise
- Financing capabilities ability to raise lowinterest, sizable loans from local banks
- Improved materials procurement

Think Global Act Local



Internationally

- Full TSX and HK listing allows access to global capital markets
- Solidifying local and international corporate and government relationships
- Optimal acquisition vehicle for international targets
- Global management, technical and operating expertise

EXPERIENCED BOARD AND MANAGEMENT TEAM



China Gold International Resources Corp. Ltd.

中国黄金国际资源有限公司

Top management of both China National Gold and China Gold International



Zhaoxue Sun Chairman and Executive Director

~30 years experience



Xin Song CEO and Executive Director



~20 years



Over 30 years experience



~13 years experien<u>ce</u>

Zhanming Wu

Senior Executive VP

and Executive Director



lan He Ying Bin Independent Non-Executive Director

~28 years experience



Yunfei Chen Independent Non-Executive Director



John King Burns Independent Non-Executive Director

~35 years experience



Greg Hall Independent Non-Executive Director

~36 years experience



Xiangdong Jiang Executive Director VP of Exploration

~30 years experience



Jerry Xie Executive VP and Corporate Secretary





Songlin Zhang VP of Operations and Chief Engineer

~28 years experience



Lisheng Zhang Vice President

~30 years experience



Derrick Zhang Chief Financial Officer

~22 years experience

China Gold International Resources Corp. Ltd TSX: CGG – HKSE: 2099

HIGHLIGHTS – RESOURCES/RESERVES, PRODUCTION

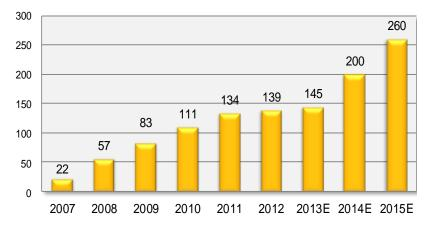


Combined Gold Reserv	e / Resource	Copper Reserve / R	/ Resource	
CSH and Jiama Gold	Contained Gold (M oz)	Jiama's Copper	Contained Copp (Billion Ibs)	
Proven / Probable Reserve	6.8	Proven / Probable Reserve	6.0	
Measured / Indicated Resource (1)	10.4	Measured / Indicated Resource ⁽¹⁾	13.5	

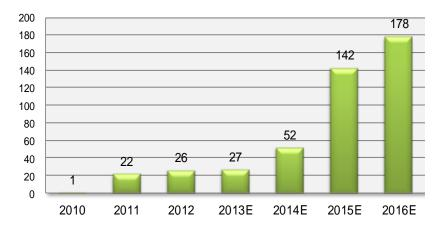
(1) Inclusive of Mineral Reserves

Steady increase of production

Annual Gold Production from CSH ('000 oz)



Annual Copper Production from Jiama (M lbs)



HIGHLIGHTS – STRONG FINANCIAL RESULTS





Business in Vancouver named China Gold International as the fastest growing enterprise in British Columbia, Canada, by percentage growth in revenue between 2007 and 2011.

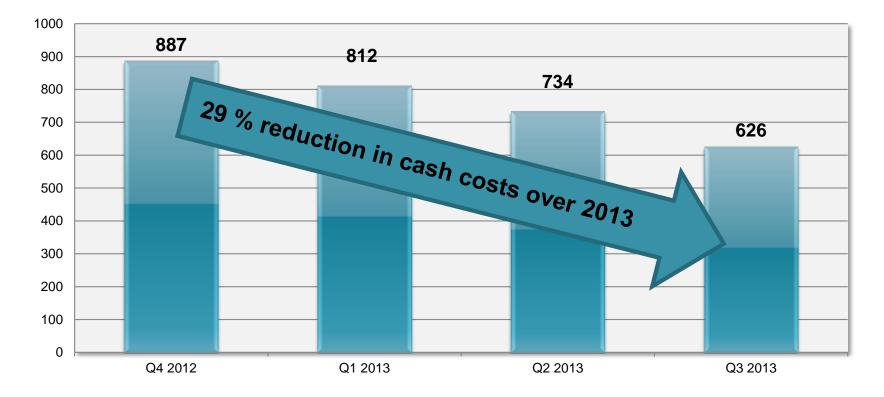
Revenues, Mine Operating Earnings, Net Profit





Company-Wide Cost Reduction Strategy Implemented

Cash Costs (\$ per oz. gold)



HIGHLIGHTS – Q3 2013 AND YEAR END 2012 FINANCIAL RESULTS



-The Company is in its 6th year of production and revenue growth -Last 2 years have been exceptionally strong

	3 rd Quarter ended Sept. 30, 2013	Year ended Dec 31, 2012
Revenues (MM USD)	\$75.7	\$332.4
Gross Profit (MM USD)	\$27.3	\$124.9
Net Profit (MM USD)	\$15.9	\$73.5
Net Operating Cash Flow (MM USD)	\$17.4	\$90.8
Earning per share (US cents)	3.84 cents	18 cents
Cash Costs – CSH	\$626/oz Au	\$825/oz Au
Cash Costs – *Jiama	\$1.68/lb Cu	\$1.49/lb Cu
Gold Produced CSH (oz)	35,536	139,443
Copper produced Jiama (lbs)	8,398,059	25,820,417

*Cash cost per pound of copper after by-product credits

CSH GOLD MINE – OVERVIEW



China Gold International Resources Corp. Ltd. 中国黄金国际资源有限公司

One of China's largest gold mines

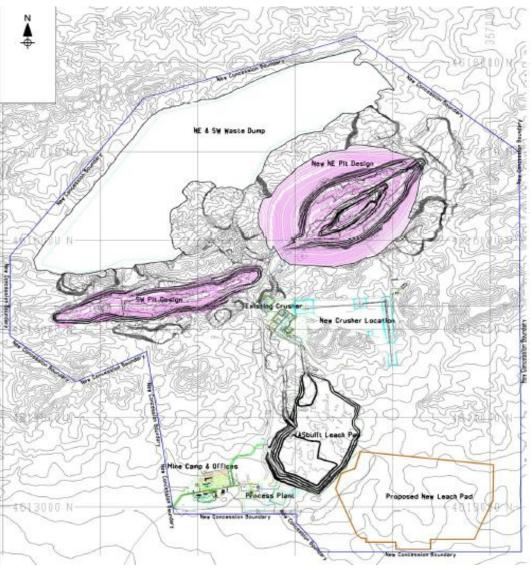
- Located in Inner Mongolia of China, approximately 210km northwest of the city of Baotou
- Principal product: Gold dore bars with silver as a by-product
- Well-established basic infrastructure:
 - excellent access to roads
 - sufficient power
 - sufficient water and local labor force
- Open pit, heap leach
- Expansion construction from 30,000 to 60,000 tpd completed in 2013 on time
- Production ramp-up is in progress





CSH GOLD MINE – GEOLOGY

CSH Site Plan





China Gold International Resources Corp. Ltd. 中国黄金国际资源有限公司

CSH Mine Resources

Resources	Tonnage (mt)	Grade (g/t)	Gold Content (koz)
Measured	90.4	0.63	1,831
Indicated	172.2	0.58	3,211
Total M&I	262.6	0.60	5,066
Inferred	132.8	0.49	2,092

CSH Mine Reserves									
Reserves	Tonnage (mt)	Grade (g/t)	Gold Content (koz)						
Proved	89.0	0.62	1,767						
Probable	124.3	0.58	2,315						
Total	213.5	0.59	4,083						

CSH GOLD MINE – EXPANSION COMPLETED



Panorama of the newly completed 30,000 tpd crushing system



China Gold International Resources Corp. Ltd. 中国黄金国际资源有限公司

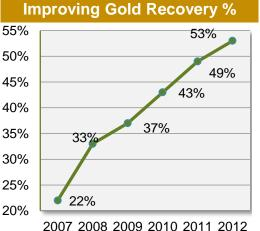
Expansion feasibility study approved Q4, 2012

Expansion from 30,000 tpd to 60,000 tpd completed on time in 2013:

- August 1, 2013 New 30,000 tpd crusher and ADR Plant Completed
- New 80 kilometers long 110 KV power line construction completed in November of 2013
- Equipment installation, earth work and heap leaching pad completed

By 2015 annual gold production is expected to increase to ~260,000 oz. from current 139,443 oz.





China Gold International Resources Corp. Ltd TSX: CGG – HKSE: 2099

CSH'S ROBUST ECONOMICS SUPPORTS EXPANSION

- Positive NPV and Strong Cash flows
- Updated resource model supported expansion to 60 ktpd by the end of 2013

Expansion Capital Cost Summary

Capital Cost	
Initial Capital to Expand Process Facilities	\$184,306
Total Capital	\$212,923
Total Capital per tonne of ore	\$0.99
Operating Costs per tonne of ore	
Ore Mining	\$1.52
Waste Mining	\$5.19
Processing	\$2.40
Management	\$0.72
Total Operating Cost	\$9.83
Total Cash Operating Cost per oz.	\$713.61

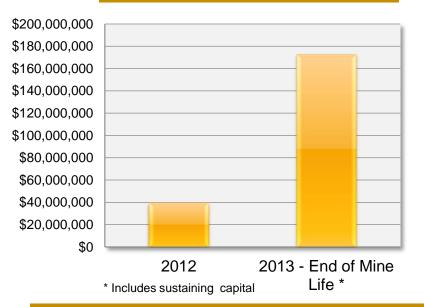
Additional value is expected from accelerated production for 11 years vs. 16 previously Shorter mine life = Higher degree of confidence in gold price assumptions, revenues and costs projections

CSH Capital Cost Timing

China Gold International

Resources Corp. Ltd.

中国黄金国际资源有限公司



NPV of Free Unlevered Cash Flows (base case 9% discount)

Short Term Gold Price	\$1,600 -\$1,440
Long Term Gold Price	\$1,380
After Tax NPV (9%)	\$642 MM

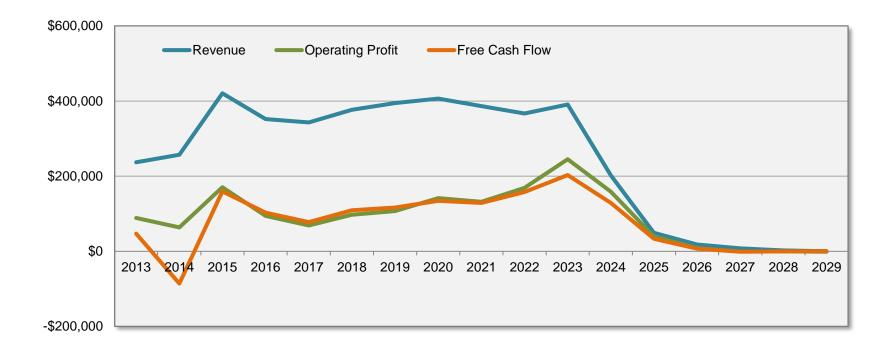
* As per the feasibility study of October, 2012

CSH'S ROBUST ECONOMICS SUPPORTS EXPANSION



\$4.2 Bn LOM (Life of Mine) Revenue Expectations\$1.6 Bn LOM Operating Profit Expectations

\$1.25 Bn Undiscounted Total LOM Cash Flow Expectation



Note: strong positive cash flows (except Year 2) due to Capex As of December 31, 2012. Cut-off grade for the gold reserve estimate is 0.28 g/t

JIAMA POLYMETALLIC MINE – OVERVIEW

One of China's largest Cu-Mo-Au-Ag-Pb-Zn mines

- Located 68 kilometers northeast of Lhasa, Tibet
- Commercial production began in September 2010

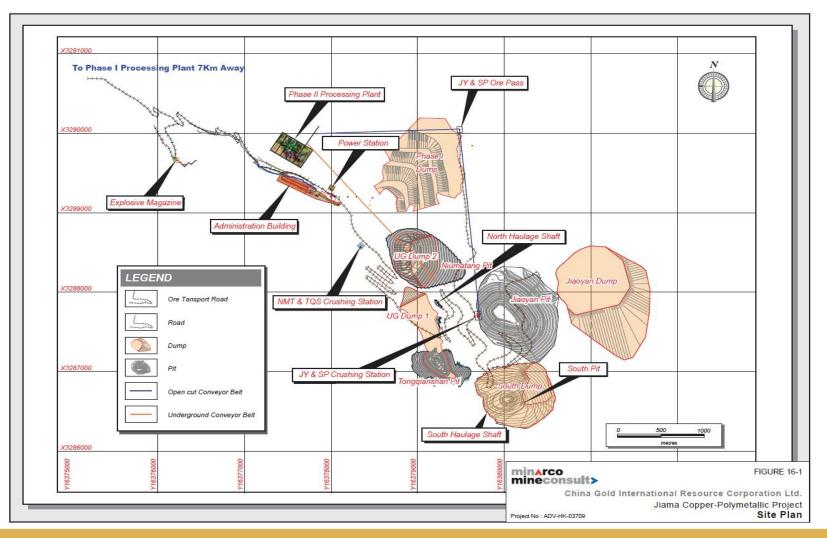
 <u>Phase I Operation successfully</u> <u>completed and included:</u>

- open-pit and underground mining operation
- processing plant
- underground ore transportation system with
- 1.8 Mtpa ROM processing capacity
- Phase II expansion feasibility study completed and construction is in progress





Well Designed Infrastructure Supports Phase II Operations





Current Reserves and Resources

Jiama Resources													
				Gra	ade					ed Metal			
Category	Ore (mt)	Cu (%)	Мо (%)	Au (g/t)	Ag (g/t)	Pb (%)	Zn (%)	Cu (kt)	Mo (kt)	Au (M oz)	Ag (M oz)	Pb (kt)	Zn (kt)
Measured	100	0.41	0.035	0.11	6.53	0.04	0.02	415	36	0.35	21.04	43	24
Indicated	1,386	0.41	0.034	0.11	6.11	0.05	0.03	5,772	468	4.99	272.35	751	470
Total M&I	1,486	0.41	0.034	0.11	6.14	0.05	0.03	6,138	503	5.3	293.39	794	495
Inferred	406	0.31	0.030	0.10	5.13	0.08	0.04	1,247	124	1.3	66.9	312	174

Jiama Reserves													
	Grade Contained Metal												
Category	Ore (Mt)	Cu (%)	Мо (%)	Au (g/t)	Ag (g/t)	Pb (%)	Zn (%)	Cu (kt)	Mo (kt)	Au (Moz)	Ag (Moz)	Pb (kt)	Zn (kt)
Proved	25	0.64	0.04	0.35	11.35	0.05	0.03	160	10	0.2	9.1	12	8
Probable	416	0.61	0.03	0.21	11.52	0.13	0.08	2,548	133	2.5	154.1	551	319
Total	441	0.61	0.03	0.22	11.51	0.13	0.07	2,708	143	2.7	163.2	563	327

Note: The Mineral Reserve as of 20th November 2013.

Reserves reported at 0.3% Cu-eq for open cut and 0.45% for underground mining methods

JIAMA POLYMETALLIC MINE – EXPANSION



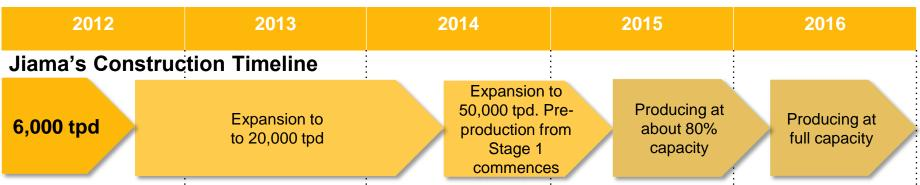
China Gold International Resources Corp. Ltd. 中国黄金国际资源有限公司

Expanding Operations

Phase II Expansion

- -Feasibility released January 2014
- -8 times growth processing capacity from6,000 tpd of ore to 50,000 tpd
- -By 2015 capacity expected to reach 20,000 tpd (stage 1 of expansion) and then 50,000 tpd (stage 2 of expansion) by the first half of 2015
- -Increased annual production: 176,000,000 lbs Cu by 2016
- –4 open pits + 2 underground mining areas





China Gold International Resources Corp. Ltd | TSX: CGG – HKSE: 2099

JIAMA – EXPANSION PROGRESS, JANUARY 2013



China Gold International Resources Corp. Ltd. 中国黄金国际资源有限公司

Expansion to 20,000 tpd (stage 1) will be finished in 1st half of 2014

- Completed 2/3 of development:
 -ventilation shafts
 -ore haulage levels
 -ore hoisting shaft
 -conveyor declines
 -initial mining area preparation
- Started pre-stripping
- Crushing System nearly completed
- Nearly completed construction of the flotation plant and started mill equipment installation
- Ore storage construction almost completed
- Construction of tailing management facility, including tailing dam, watering diverting channels and tunnels is more than half completed
- Expected to start pre-production from the Phase II expansion in 2014



- future crushing plant
- major equipment installed



 construction of ore storage nearly completed

 new thickening ponds

JIAMA POLYMETALLIC MINE – EXPANSION

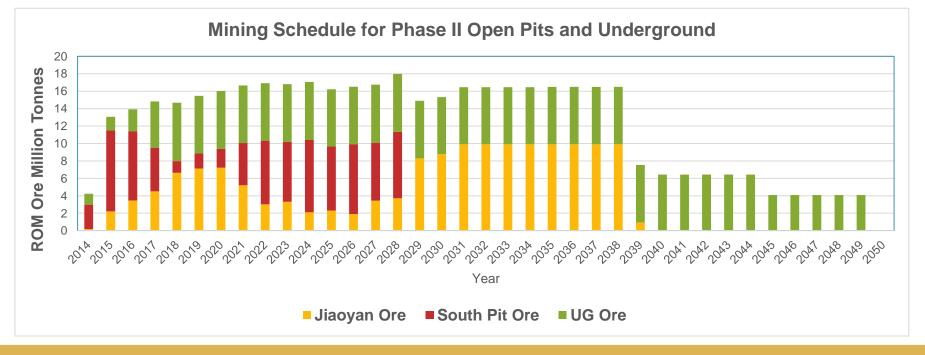


Mining and Production Highlights of Phase II

- Open cut mining annual production: 9.9 Mt of ROM
- Underground mining annual production: 6.6 Mt of ROM
- Overall project processing capacity: 16.5 Mt per annum for Cu-Mo ores
- 2 additional flotation circuits to achieve 50,000 tpd ore processing capacity
- Expected life of mine: 35 years

Expected annual production:

- 67 thousand tonnes of copper
- 2.4 thousand tonnes of molybdenum
- 2.8 million ounces of silver
- 42 thousand ounces of gold
- 10.4 thousand tonnes of lead
- 4.0 thousand tonnes of zinc



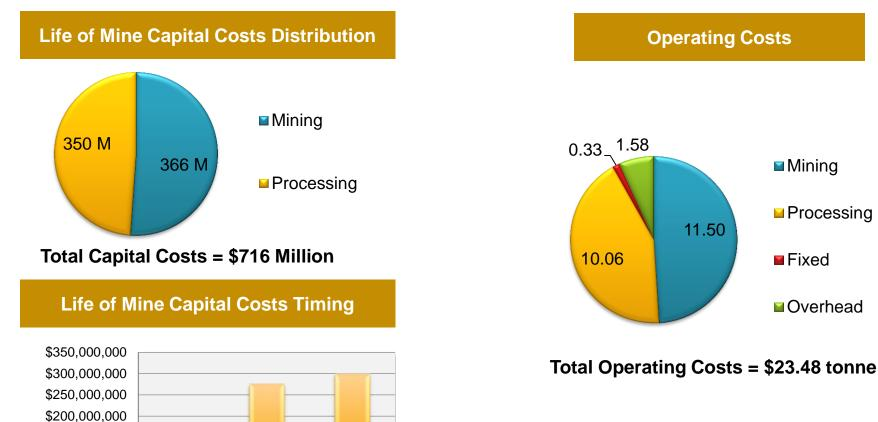
China Gold International Resources Corp. Ltd | TSX: CGG – HKSE: 2099

JIAMA POLYMETALLIC MINE – EXPANSION ECONOMICS



China Gold International Resources Corp. Ltd. 中国黄金国际资源有限公司

Robust Economics Support Phase II Development



2014 - End of Mine Life*

2013

\$150,000,000 \$100,000,000 \$50,000,000

\$0

2012

JIAMA POLYMETALLIC MINE – EXPANSION ECONOMICS



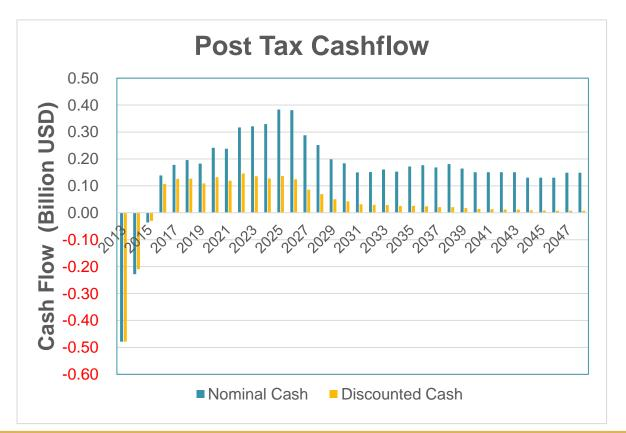
China Gold International Resources Corp. Ltd. 中国黄金国际资源有限公司

Robust Economics Support Phase II Development

\$23.5 Bn LOM (Life of Mine) Revenue Expectations

\$1.3 Bn Net Present Value (9%)

\$5.8 Bn LOM Undiscounted Free Cash Flow Expectation



- Metal Prices Assumptions:
 - \$2.90/lb copper
 - \$15.5/lb molybdenum
 - \$0.98/lb lead
 - \$0.95/lb zinc
 - \$1,300/oz gold
 - \$20/oz silver

JIAMA "GREEN MINE" NAMED BY CHINESE CENTRAL GOVERNMENT



China Gold International Resources Corp. Ltd. 中国黄金国际资源有限公司

- The Tibet Autonomous Region Government has determined that any new mine operators entering the region must follow the high HSE standards set and implemented at the Jiama Mine site by CGG
- Jiama Mine is covered by major medias in China and won many exceptional awards

National Level Green Mine by the Ministry of Land and Resources

Outstanding Award of2012National Science andTechnology DevelopmentMinistry of Science and Technology

Project of National "Twelfth Five-Year" Plan for Science & Technology Support by the Ministry of Science and Technology

Project of National "Twelfth Five-Year" Plan for Non Ferrous Industry by the Ministry of Industry and Information Technology First batch of advanced mines in China's development and integration of mineral resources by the Ministry of Land and Resources

"the pioneer worker banner" by China Federation of Trade Unions



TI 4

"Top 10 Scientific & Technological Progresses" by Chinese Academy of Geological Sciences



First batch of 29 scientific research bases by the Ministry of Science and Technology and Ministry of Land and Resources

"Top 10 Geological Prospecting Findings" by the Geological Society of China

CSH RECEIVES PRESTIGIOUS AWARD



China Gold International Resources Corp. Ltd. 中国黄金国际资源有限公司

"China's Top 10 Major Mineral Exploration Achievements"

by Geological Society of China



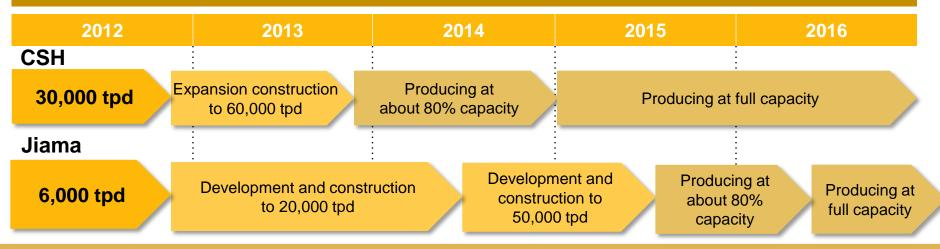
5 YEAR GROWTH VISION: CHINA NATIONAL GOLD: FORTUNE 500 MEMBER CHINA GOLD INTERNATIONAL: ORGANIC EXPANSION + M&A



China Gold International Resources Corp. Ltd. 中国黄金国际资源有限公司



Organic Growth



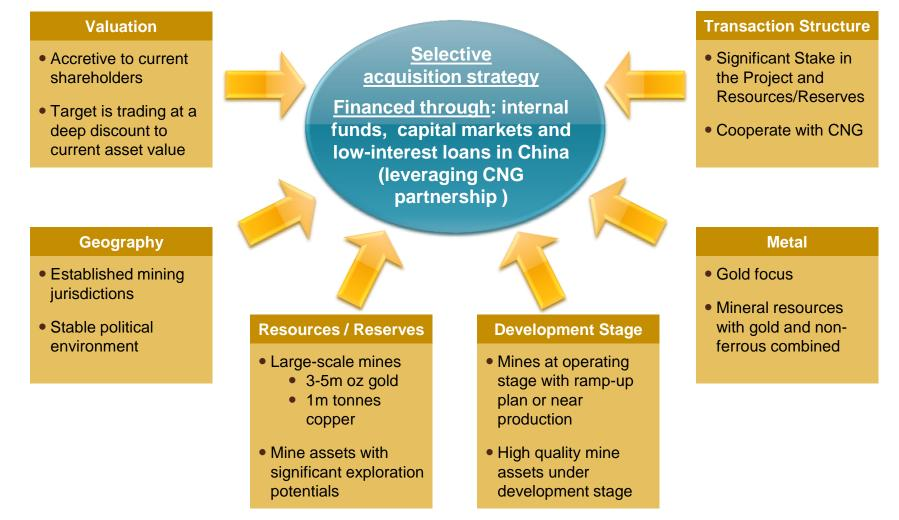
China Gold International Resources Corp. Ltd | TSX: CGG – HKSE: 2099

GROWTH PLAN – ACCRETIVE ACQUISITION STRATEGY



China Gold International Resources Corp. Ltd. 中国黄金国际资源有限公司





STRATEGY – SOCIAL RESPONSIBILITY, HARMONIC DEVELOPMENT, HIGHEST HSE STANDARDS

China Gold International Resources Corp. Ltd. 中国黄金国际资源有限公司

- Respecting local culture and religion
- Economic contribution to local communities (portable water supply, schools, infrastructure)
- Hiring and training local people (35% of Jiama Mine's employees are locals. Will employ more after training.)
- Land reclamation and vegetation recovery











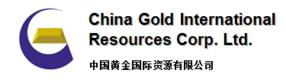
Jiama Industry and Trade distributed bonus to the shareholders who are local herdsmen before the Tibetan New Year,



Huatailong's modernized thickening pond has realized zero emission of industrial sewage



SHARE INFORMATION



TSX: CGG – HKSE: 2099

Capital Structure and Share Info (As of February 5, 2014)	Top 10 Institutional Holders (As of February 5, 2014)
Issued and 396.4 M	Van Eck Associates Corp.
Fully Diluted 396.8 M	Norges Bank Investment 3.95MM Management
Options 0.4 M	Atlantis Investment Management (Hong.
Cash \$96.8 M USD	Dimensional Fund Advisors, Inc.
Short-Term Debt \$171.9 M USD	BlackRock Asset 2.61MM Management Canada
Long-Term Debt \$233.6 M USD	BC Investment 0.65MM Management
Share Price \$3.29 CND	The Vanguard Group, 1.63MM
Market Cap \$1.3 Bn	Inc.
52 Week Range \$2.36 - \$4.28 CND	TDAM USA, Inc.
	Canada Pension Plan Investment Board
	China Southern Fund Management Co., Ltd.



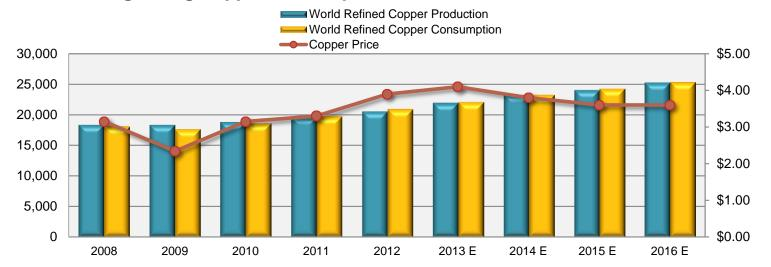




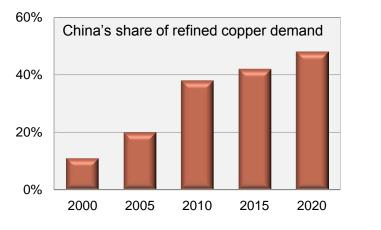
GROWING COPPER DEMAND



* We believe in growing Copper consumption trend

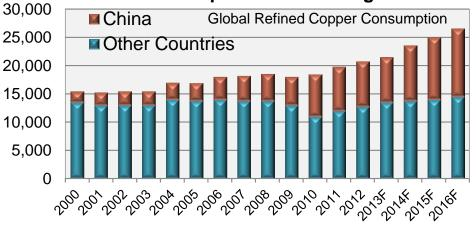


China is world's largest consumer of copper



*Source: PWC Reports, Bloomberg

China's share of world's copper consumption is increasing



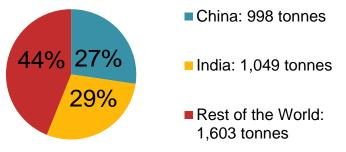
GOLD DEMAND TRENDS



China Gold International Resources Corp. Ltd. 中国黄金国际资源有限公司

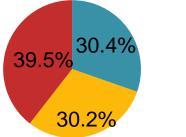
China is expected to surpass India to become the world's top gold consumer

12 Month Gold Demand to Q2, 2013



"Chinese Dama" investor – largest gold jewelry consumer

12 Month Gold Jewelry Demand to Q2, 2013



China: 641 tonnes

India: 637 tonnes

Rest of the World: 2,112 tonnes



✤ US quantitative easing policy is not slowing down yet



*Source: Bloomberg, World Gold Council

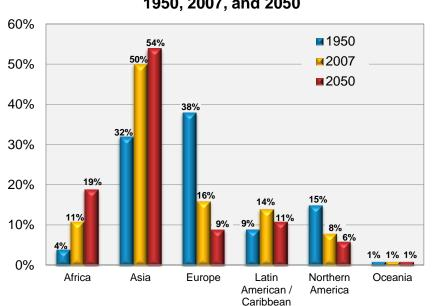
China Gold International Resources Corp. Ltd | TSX: CGG – HKSE: 2099



- Surge of protectionism and nationalization of the resources
- High-grade deposits are getting mined out
- New developments and new capital expenditure are largely on hold
- Exploration by juniors is slower

INDUSTRY TRENDS: DEMAND SIDE



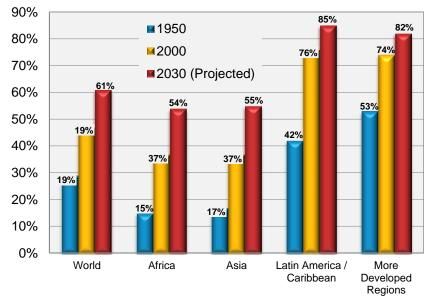


Distribution of World's Urban Population: 1950, 2007, and 2050

Trends in Urbanization, by Region **Urban Population**

China Gold International Resources Corp. Ltd.

中国黄金国际资源有限公司



Growing middle class of consumers in China * World Population growth by 2050 (Bn) *

